

# February 2023 Saint Louis University/YouGov Poll Results

Dr. Steven Rogers SLU/YouGov Poll Director

Dr. Kenneth Warren SLU/YouGov Poll Associate Director steven.rogers@slu.edu kenneth.warren@slu.edu

Dr. Gary Ritter SLU/YouGov Poll **Executive Sponsor** gary.ritter@slu.edu

Saint Louis University and YouGov surveyed 900 likely Missouri voters from February 8 to February 14 about current political issues, gun policy, and education policy in Missouri. The following pages present results for most survey questions. The margin of error for survey results for the full sample is 3.72%. Margins of error for questions asked to subsamples are listed below. Original data and analyses from the SLU Poll Directors are available at http://www.slu.edu/poll.

### **Funding and Support**

The Saint Louis University PRIME Center provided the majority of funding for the SLU/YouGov Poll. The origins of the SLU/YouGov Poll lie in an internal Big Ideas competition to de ne university-wide strategic research priorities sponsored by the Saint Louis University Research Institute. The Big Ideas competition provides funding to research initiatives that demonstrate broad faculty engagement, strong leadership and compelling research plans.

### **About Saint Louis University**

Founded in 1818, Saint Louis University is one of the nation's oldest and most prestigious Catholic institutions. Rooted in Jesuit values and its pioneering history as the rst university west of the Mississippi River, SLU o ers more than 13,500 students a rigorous, transformative education of the whole person. At the core of the University's diverse community of scholars is SLU's service-focused mission, which challenges and prepares students to make the world a better, more just place.

#### Methodology and Weighting

YouGov interviewed 1126 respondents with 998 completing the full survey. YouGov conducted a benchmarking survey of Missouri Likely voters using a census click methodology, which involves sampling in such a way that all starts to a particular survey are representative of the known demographic characteristics of a speci c target group. In this case, YouGov sampled so all starts were representative of Missouri registered voters population, as de ned by the 2020 Current Population Survey (CPS) November.

The sample of all starts was matched from 1015 respondents to 900 completes, yielding a target subsample of 900 MO likely voters. The respondents were matched to a sampling frame on gender, age, race, and education. The sampling frame is a politically representative "modeled frame" of US adults, which was then subsetted to only include MO likely voters. It is based upon the American Community Survey (ACS) public use microdata le, public voter le records, the 2020 Current Population Survey (CPS) Voting and Registration supplements, the 2020 National Election Pool (NEP) exit poll, and the 2020 CES surveys, including demographics and 2020 presidential vote.

The matched cases were then weighted to the sampling frame using propensity scores. The matched cases and the frame were combined, and a logistic regression was estimated for inclusion in the frame. The propensity score function included age, gender, race/ethnicity, and education. The propensity scores were grouped into deciles of the estimated propensity score in the frame, and post-strati ed according to these deciles.


The weights were then post-strati ed on 2016 and 2020 Presidential vote choice, as well as a four-way strati cation of gender, age (4-categories), race (4-categories), and education (4-categories). From there, the matched and weighted cases had all MO likely voters extracted, and their weights centered around 1 in order to produce the nal dataset.

# Poll Questions and Page Numbers for Results

Do you approve or disapprove of the way each is doing their jobJoe Biden?	6
Do you approve or disapprove of the way each is doing their jobThe US Congress?	7
Do you approve or disapprove of the way each is doing their jobThe US Supreme Court? .	8
Do you approve or disapprove of the way each is doing their jobThe Missouri State Legis-	
lature?	9
	10
Do you approve or disapprove of the way each is doing their jobSenator Josh Hawley?	11
Do you approve or disapprove of the way each is doing their jobSenator Eric Schmitt?	12
Which of the following do you think should be the TOP priority of the Missouri state gov-	
	13
How would you rate the followingThe Economy in the United States?	14
How would you rate the followingThe Economy in the State of Missouri?	15
How would you rate the followingPublic Schools in your community?	16
How would you rate the followingPublic Schools in the State of Missouri?	17
How would you rate the followingCrime in your community?	18
How would you rate the followingRace relations in your community?	19
How would you rate the followingYour physical health in the last month?	20
How would you rate the followingYour mental health in the last month?	21
How would you rate the followingRoads and infrastructure in the State of Missouri?	22
Do you agree or disagree with the following statementsThe United States is on the right	
	23
Do you agree or disagree with the following statementsThe State of Missouri is on the right	
track and headed in a good direction?	24
Do you agree or disagree with the following statementsParents of students should have the	
right to object to the instructional materials used in their child's classroom?	25
Do you agree or disagree with the following statementsBetting on collegiate and professional	
	26
Amending the Missouri State Constitution via an initiative should require the support of at	
least:	27
Missouri's Sunshine Act allows the public to make requests for government documents (e.g.,	
meeting records or public o cials' communications). Do you favor or oppose the	
following changes to Sunshine ActLimit public access to drafts of proposed legislation?	28
Missouri's Sunshine Act allows the public to make requests for government documents (e.g.,	
meeting records or public o cials' communications). Do you favor or oppose the	
following changes to Sunshine ActPermit redaction of names and emails of citizens	
	29
Missouri's Sunshine Act allows the public to make requests for government documents (e.g.,	
meeting records or public o cials' communications). Do you favor or oppose the	
following changes to Sunshine ActAdding fees for the time it takes the custodians of	
	30
Do you favor or oppose the following gun policies becoming law in MissouriRequiring crim-	
inal background checks for all those buying guns, including at gun shows and private	
	31

health background checks for all those buying guns, including at gun shows and private sales?	32
Do you favor or oppose the following gun policies becoming law in MissouriRequiring people	33
Do you favor or oppose the following gun policies becoming law in MissouriRequiring people who purchase handguns to wait 72 hours before they receive that gun?	34
Do you favor or oppose the following gun policies becoming law in MissouriRed ag laws that allow a court to temporarily remove guns from people that are believed to pose a danger to themself or others?	35
Do you support banning the following gun-related sales, except those that are issued to law	36
Do you support banning the following gun-related sales, except those that are issued to law	37
Do you support banning the following gun-related sales, except those that are issued to law	38
Do you support banning the following gun-related sales, except those that are issued to law enforcement o cersThe sale of magazine clips for semi-automatic weapons?	39
Do you support banning the following gun-related sales, except those that are issued to law enforcement o cersThe sale of semi-automatic weapons?	40
Do you favor or oppose the following policiesThe permanent reduction from a ve to a four-day school week in your local public school district?	41
0 1	42
0 1	43
	44
	45
Do you favor or oppose the following policiesEmployers who provide childcare assistance should receive a state tax credit for 30 percent of expenses paid to the childcare facility?	46
Do you favor or oppose the following policiesChildcare providers with at least three employees may claim state credit equal to their employers withholding tax and 30% of their	4-
· · · · · · · · · · · · · · · · · · ·	47
How would you rate the condition of the following Safety in public schools across Missouri? How worried are you about the possibility of a shooting ever happeningin your local public	49
How worried are you about the possibility of a shooting ever happeningin public schools	50
	<ul><li>51</li><li>52</li></ul>
How worried are you about the possibility of a shooting ever happeningat your place of	53
Do you favor or oppose the following policies in schools Allowing teachers and school	54

Do you favor or oppose the following policies in schoolsRequiring public schools to have a	
police o cer on campus (often referred to as school resource o cers)?	55
Do you favor or oppose the following policies in schools Requiring mental health screenings	
of students?	56
Do you favor or oppose the following policies in schools Requiring metal detectors in all	
schools?	57
Do you favor or oppose the following policies in schoolsRequiring the use of cameras and	
video security in schools?	58
Do you favor or oppose the following policies in schoolsRequiring visitors to schools to	
receive pre-approval from the school before visiting?	59




#### Do you approve or disapprove of the way each is doing their job...Joe Biden?

	Full	G	ender	Age			Race			
Response	Result	Men	Women	18 - 29	30 - 44	45 - 64	65+	Whites	Blacks	All Non-whites
Strongly approve	15%	14%	15%	10%	10%	17%	17%	13%	27%	22%
Approve	21%	19%	22%	20%	25%	18%	21%	18%	43%	33%
Disapprove	12%	10%	13%	23%	18%	9%	4%	12%	10%	11%
Strongly disapprove	50%	54%	46%	39%	43%	54%	56%	54%	11%	26%
Not sure	3%	2%	4%	8%	4%	3%	1%	3%	9%	7%
Unweighted N	900	445	455	115	191	317	277	767	81	133

Party Income


Response Democrats Republicans Independents | Below \$50k Btwn. \$50k and \$100k Above



## Do you approve or disapprove of the way each is doing their job...The US Congress?

	Full	G	ender	Age			Race			
Response	Result	Men	Women	18 - 29	30 - 44	45 - 64	65+	Whites	Blacks	All Non-whites
Strongly approve	2%	1%	2%	3%	5%	1%	1%	1%	10%	8%
Approve	20%	22%	18%	33%	24%	21%	12%	19%	27%	25%
Disapprove	47%	47%	46%	41%	45%	43%	54%	50%	12%	20%
Strongly disapprove	21%	26%	17%	10%	19%	26%	22%	21%	19%	21%
Not sure	11%	3%	17%	14%	8%	10%	12%	8%	31%	25%
Unweighted N	443	210	233	55	88	154	146	380	41	63

		Party		Income					
Response	Democrats	Republicans	Independents	Below \$50k	Btwn. \$50k and \$100k	Above \$100k			
Strongly approve	3%	1%	3%	1%	4%	1%			
Approve	31%	18%	15%	24%	21%	10%			
Disapprove	41%	52%	48%	37%	53%	54%			
Strongly disapprove	13%	19%	24%	24%	14%	30%			
Not sure	12%	9%	10%	14%	8%	5%			
Unweighted N	137	162	112	204	132	77mTq1 0 N			




# Do you approve or disapprove of the way each is doing their job...Governor Mike Parson?

	Full	G	ender	Age			Race			
Response	Result	Men	Women	18 - 29	30 - 44	45 - 64	65+	Whites	Blacks	All Non-whites
Strongly approve	11%	12%	9%	10%	9%	12%	11%	12%	2%	4%
Approve	39%	38%	39%	34%	31%	41%	44%	41%	18%	27%
Disapprove	19%	19%	18%	20%	22%	21%	14%	17%	36%	28%
Strongly disapprove	24%	24%	25%	19%	32%	20%	27%	24%	25%	26%
Not sure	8%	7%	8%	18%	6%	7%	5%	6%	19%	15%
Unweighted N	900	445	455	115	191	317	277	767	81	133

		Party	Income				
Response	Democrats	Republicans	Independents	Below \$50k	Btwn. \$50k and \$100k	Above \$100k	
Strongly approve	2%	20%	10%	10%	11%	12%	
Approve	12%	62%	38%	39%	38%	38%	
Disapprove	31%	7%	22%	18%	23%	16%	
Strongly disapprove	46%	5%	24%	23%	23%	30%	
Not sure	9%	6%	6%	10%	5%	4%	
Unweighted N	300	318	221	395	301	153	

		Educ	ation				l	Region		
Response	High School	Some Col.	4-Year Col.	Post-Grad	StL	KC	NW MO	NE MO	SW MO	SE MO
Strongly approve	11%	11%	8%	14%	8%	10%	14%	11%	9%	18%
Approve	42%	37%	41%	30%						




# Do you approve or disapprove of the way each is doing their job...Senator Josh Hawley?

	Full	G	ender	Age				Race		
Response	Result	Men	Women	18 - 29	30 - 44	45 - 64	65+	Whites	Blacks	All Non-whites
Strongly approve	22%	23%	21%	10%	13%	26%	29%	24%	4%	10%
Approve	25%	26%	24%	30%	29%	25%	20%	26%	14%	18%
Disapprove	11%	11%	11%	16%	13%	8%	10%	10%	19%	17%
Strongly disapprove	33%	32%	34%	21%	34%	35%	37%	32%	42%	40%
Not sure	9%	7%	10%	23%	11%	6%	4%	8%	20%	15%
Unweighted N	900	445	455	115	191	317	277	767	81	133

		Party		Income					
Response	Democrats	Republicans	Independents	Below \$50k	Btwn. \$50k and \$100k	Above \$100k			
Strongly approve	3%	41%	20%	19%	22%	27%			
Approve	8%	40%	24%	26%	27%	21%			
Disapprove	11%	5%	17%	10%	12%	10%			
Strongly disapprove	70%	6%	29%	34%	30%	38%			
Not sure	8%	8%	10%	12%	8%	4%			
Unweighted N	300	318	221	395	301	153			

	Education					Region					
Response	High School	Some Col.	4-Year Col.	Post-Grad	StL	KC	NW MO	NE MO	SW MO	SE MO	
Strongly approve	23%	23%	19%	21%	17%	20%	25%	18%	24%	35%	
Approve	27%	26%	26%	17%	21%	23%	26%	32%	26%	29%	
Disapprove	15%	11%	10%	4%	9%	15%	0%	15%	9%	17%	
Strongly disapprove	26%	29%	36%	54%	43%	36%	34%	27%	32%	15%	
Not sure	10%	11%	8%	3%	10%	7%	15%	8%	9%	5%	
Unweighted N	288	272	209	131	289	165	46	97	210	92	




Do you approve or disapprove of the way each is doing their job...Senator Eric Schmitt?

Full Gender Age Race


Response

Result



## How would you rate the following...The Economy in the United States?

	Full	G	ender		Ag	e		Race			
Response	Result	Men	Women	18 - 29	30 - 44	45 - 64	65+	Whites	Blacks	All Non-whites	
Excellent	2%	3%	2%	4%	2%	1%	3%	2%	2%	2%	
Good	13%	14%	13%	9%	8%	15%	17%	13%	13%	12%	
Fair	30%	34%	27%	38%	33%	30%	24%	28%	50%	43%	
Poor	53%			•				,			

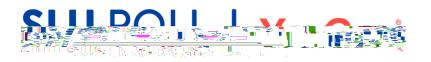



## How would you rate the following...The Economy in the State of Missouri?

	Full	Gender Age				Race				
Response	Result	Men	Women	18 - 29	30 - 44	45 - 64	65+	Whites	Blacks	All Non-whites
Excellent	2%	3%	1%	3%	1%	1%	2%	1%	4%	3%
Good	18%	21%	16%	18%	13%	18%	23%	19%	13%	14%
Fair	50%	54%	46%	43%	44%	54%	52%	50%	44%	45%
Poor	28%	21%	34%	27%	39%	26%	22%	27%	32%	32%
Not sure	3%	1%	4%	9%	3%	1%	2%	2%	7%	6%
Unweighted N	900	445	455	115	191	317	277	767	81	133

		Party		Income					
Response	Democrats	Republicans	Independents	Below \$50k	Btwn. \$50k and \$100k	Above \$100k			
Excellent	1%	1%	2%	2%	1%	2%			
Good	22%	19%	16%	15%	19%	26%			
Fair	45%	54%	48%	50%	50%	51%			
Poor	28%	24%	31%	30%	28%	18%			
Not sure	3%	2%	3%	3%	2%	3%			
Unweighted N	300	318	221	395	301	153			

		Education					Region				
Response	High School	Some Col.	4-Year Col.	Post-Grad	StL	KC	NW MO	NE MO	SW MO	SE MO	
Excellent	1%	2%	2%	1%	1%	1%	4%	1%	3%	0%	
Good	17%	15%	21%	25%	21%	14%	9%	27%	19%	11%	
Fair	47%	49%	54%	49%	48%	54%	61%	44%	48%	51%	
Poor	32%	32%	20%	23%	28%	25%	23%	28%	28%	34%	
Not sure	3%	2%	3%	2%	3%	5%	3%	0%	2%	4%	
Unweighted N	288	272	209	131	289	165	46	97	210	92	





# How would you rate the following...Crime in your community?

	Full	Gender		Age			Race			
Response	Result	Men	Women	18 - 29	30 - 44	45 - 64	65+	Whites	Blacks	All Non-whites
Excellent	5%	6%	4%	4%	4%	5%	5%	5%	1%	3%
Good	30%	30%	29%					Į.		




# How would you rate the following...Race relations in your community?

	Full	Gender Age				Race				
Response	Result	Men	Women	18 - 29	30 - 44	45 - 64	65+	Whites	Blacks	All Non-whites
Excellent	9%	13%	6%	11%	5%	12%	9%	10%	0%	2%
Good	34%	35%	34%	22%	35%	36%	37%	36%	21%	23%
Fair	31%	34%	28%	31%	30%	28%	34%	31%	31%	30%
Poor	19%	15%	23%	29%	25%	17%	13%	16%	37%	35%
Not sure	7%	4%	9%	8%	5%	8%	7%	6%	10%	10%
Unweighted N	900	445	455	115	191	317	277	767	81	133

		Party		Income					
Response	Democrats	Republicans	Independents	Below \$50k	Btwn. \$50k and \$100k	Above \$100k			
Excellent	2%	13%	11%	6%	13%	11%			
Good	24%	43%	35%	36%	30%	38%			
Fair	35%	28%	31%	31%	32%	29%			
Poor	34%	7%	18%	20%	20%	18%			
Not sure	4%	10%	4%	7%	6%	4%			
Unweighted N	300	318	221	395	301	153			

		Education					Region				
Response	High School	Some Col.	4-Year Col.	Post-Grad	StL	KC	NW MO	NE MO	SW MO	SE MO	
Excellent	10%	10%	9%	6%	3%	7%	21%	9%	13%	16%	
Good	33%	36%	34%	33%	27%	36%	29%	30%	45%	36%	
Fair	30%	30%	30%	33%	36%	28%	31%	39%	25%	22%	
Poor	17%	20%	20%	20%	29%	21%	11%	18%	12%	11%	
Not sure	9%	5%	6%	8%	5%	8%	7%	3%	5%	15%	
Unweighted N	288	272	209	131	289	165	46	97	210	92	



How would you rate the following...Your physical health in the last month?

Full Gender Age Race

Response Result




#### How would you rate the following...Your mental health in the last month?

	Full	Gender			Age			Race			
Response	Result	Men	Women	18 - 29	30 - 44	45 - 64	65+	Whites	Blacks	All Non-whites	
Excellent	27%	32%	22%	15%	17%	31%	35%	27%	19%	23%	
Good	37%	34%	40%	30%	37%	38%	41%	38%	33%	32%	
Fair	25%	24%	26%	36%	31%	20%	21%	23%	39%	34%	
Poor	11%	10%	12%	17%	14%	12%	2%	11%	8%	10%	
Not sure	1%	0%	1%	1%	1%	0%	0%	0%	1%	1%	
Unweighted N	457	235	222	60	103	163	131	387	40	70	

		Party			Income	
Response	Democrats	Republicans	Independents	Below \$50k	Btwn. \$50k and \$100k	Above \$100k
Excellent	22%	26%	35%	17%	32%	36%
Good	37%	48%	21%	35%	35%	45%
Fair	29%	18%	31%	31%	24%	15%
Poor	10%	9%	12%	15%	9%	3%
Not sure	2%	0%	0%	1%	0%	0%
Unweighted N	163	156	109	191	169	76

		Education						Region					
Response	High School	Some Col.	4-Year Col.	Post-Grad	StL	KC	NW MO	NE MO	SW MO	SE MO			
Excellent	23%	27%	22%	44%	31%	16%	*	32%	24%	31%			
Good	32%	36%	44%	39%	35%	51%	*	22%	40%	34%			
Fair	31%	26%	22%	14%	24%	20%	*	35%	24%	26%			
Poor	13%	10%	12%	4%	9%	12%	*	11%	12%	10%			
Not sure	1%	0%	0%	0%	0%	1%	*	0%	0%	0%			
Unweighted N	147	135	107	68	147	78	23	44	117	48			

The sample size for this question is 457. The margin of error for the full results for this question is 5.17%.




#### How would you rate the following...Roads and infrastructure in the State of Missouri?

	Full	G	ender	Age			Race			
Response	Result	Men	Women	18 - 29	30 - 44	45 - 64	65+	Whites	Blacks	All Non-whites
Excellent	1%	1%	1%	1%	2%	0%	0%	1%	0%	1%
Good	15%	19%	11%	24%	17%	15%	10%	16%	10%	11%
Fair	45%	46%	44%	39%	38%	40%	57%	49%	17%	20%
Poor	36%	30%	41%	24%	42%	43%	31%	33%	60%	57%
Not sure	3%	3%	2%	12%	1%	2%	1%	2%	13%	10%
Unweighted N	443	210	233	55	88	154	146	380	41	63

Income

Party
Democrats Republicans Independents | Below Response




Do you agree or disagree with the following statements...The United States is on the right track and headed in a good direction?

	Full	G	ender	Age				Race			
Response	Result	Men	Women	18 - 29	30 - 44	45 - 64	65+	Whites	Blacks	All Non-whites	
Agree	16%	15%	16%	12%	15%	15%	18%	15%	22%	24%	
Disagree	73%	69%	75%	60%	75%	75%	73%	75%	56%	58%	
Not sure	12%	15%	9%	28%	9%	9%	9%	11%	22%	19%	
Unweighted N	443	210	233	55	88	154	146	380	41	63	

		Party			Income	
Response	Democrats	Republicans	Independents	Below \$50k	Btwn. \$50k and \$100k	Above \$100k
Agree	46%	2%	8%	16%	18%	13%
Disagree	41%	94%	73%	74%	66%	77%
Not sure	14%	4%	19%	10%	16%	9%
Unweighted N	137	162	112	204	132	77

		Educ	ation		Region					
Response	High School	Some Col.	4-Year Col.	Post-Grad	StL	KC	NW MO	NE MO	SW MO	SE MO
Agree	13%	13%	19%	23%	20%	21%	*	14%	13%	4%
Disagree	77%	74%	69%	65%	70%	67%	*	76%	79%	69%
Not sure	10%	14%	11%	11%	10%	12%	*	10%	9%	




Do you agree or disagree with the following statements...Parents of students should have the right to object to the instructional materials used in their child's classroom?


	Full	G	ender	Age				Race			
Response	Result	Men	Women	18 - 29	30 - 44	45 - 64	65+	Whites	Blacks	All Non-whites	
Agree	62%	62%	61%	50%	48%	65%	72%	62%	57%	62%	
Disagree	26%	30%	22%	29%	38%	20%	22%	26%	24%	23%	
Not sure	12%	8%	16%	20%	15%	15%	6%	12%	19%	15%	
Unweighted N	443	210	233	55	88	154	146	380	41	63	

		Party		Income					
Response	Democrats	Republicans	Independents	Below \$50k	Btwn. \$50k and \$100k	Above \$100k			
Agree	32%	86%	56%	68%	52%	59%			
Disagree	48%	7%	29%	17%	42%	24%			
Not sure	20%	8%	15%	15%	6%	17%			
Unweighted N	137	162	112	204	132	77			

		Educ	ation		Region						
Response	High School	Some Col.	4-Year Col.	Post-Grad	StL	KC	NW MO	NE MO	SW MO	SE MO	
Agree	78%	60%	52%	45%	57%	55%	*	68%	68%	57%	
Disagree	15%	26%	34%	38%	28%	27%	*	22%	25%	28%	
Not sure	8%	14%	15%	17%	15%	18%	*	10%	6%	16%	
Unweighted N	141	137	102	63	142	87	23	53	93	44	

The sample size for this question is 443. The margin of error for the full results for this question is 5.50%.






## Amending the Missouri State Constitution via an initiative should require the support of at least:

	Full	G	ender	Age			Race			
Response	Result	Men	Women	18 - 29	30 - 44	45 - 64	65 +	Whites	Blacks	All Non-whites
50% of voters	13%	11%	15%	21%	18%	9%	10%	13%	8%	13%
60% of voters	22%	27%	16%	23%	23%	21%	21%	20%	24%	29%
66% of voters	33%	37%	28%	23%	29%	37%	33%	35%	22%	22%
Voters should not be able to	15%	13%	17%	15%	13%	14%	18%	15%	16%	12%
amend the state constitution										
via an initiative										
Not sure	18%	11%	25%	18%	17%	19%	18%	17%	30%	23%
Unweighted N	457	235	222	60	103	163	131	387	40	70

		Party			Income	
Response	Democrats	Republicans	Independents	Below \$50k	Btwn. \$50k and \$100k	Above \$100k
50% of voters	22%	7%	13%	12%	14%	17%
60% of voters	22%	19%	25%	24%	17%	27%
66% of voters	25%	37%	29%	33%	32%	34%
Voters should not be able to	9%	17%	21%	11%	20%	13%
amend the state constitution						
via an initiative						
Not sure	22%	19%	13%	19%	17%	9%
Unweighted N	163	156	109	191	169	76

		Region								
Response	High School	Some Col.	4-Year Col.	Post-Grad	StL	KC	NW MO	NE MO	SW MO	SE MO
50% of voters	9%	17%	10%	19%	14%	16%	*	6%	17%	8%
60% of voters	22%	21%	21%	23%	27%	28%	*	18%	17%	14%
66% of voters	32%	30%	34%	36%	25%	31%	*	39%	35%	39%
Voters should not be able to	13%	17%	20%	5%	15%	8%	*	12%	17%	23%
amend the state constitution										
via an initiative										
Not sure	24%	15%	15%	18%	19%	16%	*	25%	15%	16%
Unweighted N	147	135	107	68	147	78	23	44	117	48

The sample size for this question is 457. The margin of error for the full results for this question is 5.17%.




Missouri's Sunshine Act allows the public to make requests for government documents (e.g., meeting records or public o cials' communications). Do you favor or oppose the following changes to Sunshine Act...Limit public access to drafts of proposed legislation?

	Full	G	ender	Age				Race		
Response	Result	Men	Women	18 - 29	30 - 44	45 - 64	65+	Whites	Blacks	All Non-whites
Favor	16%	17%	15%	20%	14%	13%	19%	14%	32%	23%
Oppose	67%	71%	63%	54%	62%	76%	65%	68%	55%	62%
Not sure	17%	12%	22%	26%	24%	11%	16%	18%	13%	15%
Unweighted N	457	235	222	60	103	163	131	387	40	70


		Party		Income				
Response	Democrats	Republicans	Independents	Below \$50k	Btwn. \$50k and \$100k	Above \$100k		
Favor	16%	21%	10%	18%	14%	16%		
Oppose	70%	57%	74%	69%	68%	60%		
Not sure	15%	22%	15%	13%	18%	23%		
Unweighted N	163	156	109	191	169	76		

		Educ	Region							
Response	High School	Some Col.	4-Year Col.	Post-Grad	StL	KC	NW MO	NE MO	SW MO	SE MO
Favor	15%	21%	11%	15%	19%	23%	*	6%	15%	12%
Oppose	62%	62%	75%	74%	66%	58%	*	74%	71%	67%
Not sure	23%	17%	13%	12%	15%	20%	*	20%	15%	22%
Unweighted N	147	135	107	68	147	78	23	44	117	48

The sample size for this question is 457. The margin of error for the full results for this question is 5.17%.



Missouri's Sunshine Act allows the public to make requests for government documents (e.g., meeting records or




Missouri's Sunshine Act allows the public to make requests for government documents (e.g., meeting records or public o cials' communications). Do you favor or oppose the following changes to Sunshine Act...Adding fees for the time it takes the custodians of records to redact documents?

	Full	Gender Age				Race				
Response	Result	Men	Women	18 - 29	30 - 44	45 - 64	65+	Whites	Blacks	All Non-whites
Favor	27%	27%	26%	26%	28%	29%	22%	27%	13%	24%
Oppose	48%	52%	45%	43%	43%	48%	58%	48%	60%	49%
Not sure	25%	21%	29%	31%	28%	24%	21%	25%	26%	27%
Unweighted N	457	235	222	60	103	163	131	387	40	70

		Party			Income	
Response	Democrats	Republicans	Independents	Below \$50k	Btwn. \$50k and \$100k	Above \$100k
Favor	21%	32%	26%	27%	27%	28%
Oppose	58%	38%	52%	41%	56%	52%
Not sure	22%	30%	22%	32%	17%	20%
Unweighted N	163	156	109	191	169	76


		Education					Region					
Response	High School	Some Col.	4-Year Col.	Post-Grad	StL	KC	NW MO	NE MO	SW MO	SE MO		
Favor	26%	21%	29%	37%	19%	29%	*	29%	32%	37%		
Oppose	46%	55%	44%	48%	50%	48%	*	49%	49%	43%		
Not sure	29%	25%	26%	15%	31%	24%	*	22%	19%	20%		
Unweighted N	147	135	107	68	147	78	23	44	117	48		

The sample size for this question is 457. The margin of error for the full results for this question is 5.17%.



Do you favor or oppose the following gun policies becoming law in Missouri...Requiring criminal background checks for all those buying guns, including at gun shows and private sales?

FullGenderAgeRaceResponseResult | Men | Women |




Do you favor or oppose the following gun policies becoming law in Missouri...Requiring mental health background checks for all those buying guns, including at gun shows and private sales?

	Full	G	ender		Age				Race			
Response	Result	Men	Women	18 - 29	30 - 44	45 - 64	65+	Whites	Blacks	All Non-whites		
Favor	69%	62%	76%	61%	72%	68%	73%	69%	80%	74%		
Oppose	19%	29%	11%	28%	17%	18%	18%	20%	9%	12%		
Not sure	11%	10%	13%	12%	11%	13%	9%	11%	11%	14%		
Unweighted N	900	445	455	115	191	317	277	767	81	133		

		Party		Income					
Response	Democrats	Republicans	Independents	Below \$50k	Btwn. \$50k and \$100k	Above \$100k			
Favor	88%	60%	62%	74%	64%	68%			
Oppose	6%	26%	22%	16%	20%	21%			
Not sure	6%	13%	16%	9%	15%	11%			
Unweighted N	300	318	221	395	301	153			

		Educ	Region							
Response	High School	Some Col.	4-Year Col.	Post-Grad	StL	KC	NW MO	NE MO	SW MO	SE MO
Favor	71%	68%	69%	69%	82%	73%	71%	61%	63%	53%
Oppose	21%	18%	20%	16%	11%	15%	18%	29%	24%	28%
Not sure	8%	13%	11%	15%	8%	12%	11%	10%	13%	19%
Unweighted N	288	272	209	131	289	165	46	97	210	92




Do you favor or oppose the following gun policies becoming law in Missouri...Requiring people to be 21 years old before purchasing a gun?


	Full	Gender Age			e	Race				
Response	Result	Men	Women	18 - 29	30 - 44	45 - 64	65+	Whites	Blacks	All Non-whites
Favor	69%	58%	79%	68%	70%	68%	72%	68%	83%	75%
Oppose	24%	35%	15%	23%	23%	27%	21%	25%	11%	17%
Not sure	7%	7%	6%	9%	7%	5%	7%	6%	5%	8%
Unweighted N	900	445	455	115	191	317	277	767	81	133

		Party		Income						
Response	Democrats	Republicans	Independents	Below \$50k	Btwn. \$50k and \$100k	Above \$100k				
Favor	88%	59%	68%	73%	68%	65%				
Oppose	9%	32%	24%	21%	26%	24%				
Not sure	3%	9%	8%	6%	7%	11%				
Unweighted N	300	318	221	395	301	153				

		Education						Region					
Response	High School	Some Col.	4-Year Col.	Post-Grad	StL	KC	NW MO	NE MO	SW MO	SE MO			
Favor	69%	70%	65%	76%	81%	71%	53%	63%	63%	61%			
Oppose	25%	24%	27%	15%	15%	21%	37%	27%	31%	31%			
Not sure	5%	6%	8%	9%	4%	9%	10%	11%	5%	8%			
Unweighted N	288	272	209	131	289	165	46	97	210	92			




Do you favor or oppose the following gun policies becoming law in Missouri...Requiring people who purchase handguns to wait 72 hours before they receive that gun?



Do you favor or oppose the following gun policies becoming law in Missouri...Red ag laws that allow a court to temporarily remove guns from people that are believed to pose a danger to themself or others?

	Full	Gender		Age				Race			
Response	Result	Men Women	18 - 29	30 - 44	45 - 64	65+	Whites	<b>Blacks</b>	All Non-whites		




Do you support banning the following gun-related sales, except those that are issued to law enforcement o cers...The sale of all guns?

	Full	G	ender	Age				Race			
Response	Result	Men	Women	18 - 29	30 - 44	45 - 64	65+	Whites	Blacks	All Non-whites	
Ban	7%	7%	8%	13%	9%	6%	5%	6%	18%	16%	
Do not ban	85%	88%	82%	77%	78%	88%	90%	88%	67%	68%	
Not sure	8%	5%	10%	10%	13%	6%	5%	6%	15%	15%	
Unweighted N	900	445	455	115	191	317	277	767	81	133	


		Party		Income						
Response	Democrats	Republicans	Independents	Below \$50k	Btwn. \$50k and \$100k	Above \$100k				
Ban	17%	3%	5%	8%	6%	10%				
Do not ban	70%	94%	88%	84%	89%	80%				
Not sure	14%	3%	7%	8%	6%	10%				
Unweighted N	300	318	221	395	301	153				

		Education					Region					
Response	High School	Some Col.	4-Year Col.	Post-Grad	StL	KC	NW MO	NE MO	SW MO	SE MO		
Ban	8%	6%	9%	9%	9%	15%	3%	4%	4%	5%		
Do not ban	85%	88%	82%	81%	81%	76%	92%	88%	91%	89%		
Not sure	8%	6%	9%	10%	9%	10%	6%	9%	5%	6%		
Unweighted N	288	272	209	131	289	165	46	97	210	92		



Do you support banning the following gun-related sales, except those that are issued to law enforcement o cers...The sale of all handguns?

	Full	Gender			Age			Race		
Response	Result	Men	Women	18 - 29	30 - 44	45 - 64	65+	Whites	Blacks	All Non-whites
Ban	10%	10%	11%	15%	12%	8%	10%	9%	24%	20%
Do not ban	83%	86%	80%	77%	78%	87%	84%	85%	66%	70%
Not sure	7%			ı				!		




Do you support banning the following gun-related sales, except those that are issued to law enforcement o cers...The sale of all hunting ri es?

	Full	Gender			Ag	е		Race		
Response	Result	Men	Women	18 - 29	30 - 44	45 - 64	65+	Whites	Blacks	All Non-whites
Ban	6%	6%	6%	10%	8%	5%	4%	5%	18%	14%
Do not ban	88%	91%	86%	79%	83%	93%	91%	91%	67%	71%
Not sure	6%	3%	8%	11%	9%	3%	5%	4%	15%	15%
Unweighted N	900	445	455	115	191	317	277	767	81	133

		Party			Income	
Response	Democrats	Republicans	Independents	Below \$50k	Btwn. \$50k and \$100k	Above \$100k
Ban	11%	3%	4%	6%	4%	9%
Do not ban	79%	95%	90%	87%	92%	84%
Not sure	10%	2%	6%	6%	4%	7%
Unweighted N	300	318	221	395	301	153


		Education						Region				
Response	High School	Some Col.	4-Year Col.	Post-Grad	StL	KC	NW MO	NE MO	SW MO	SE MO		
Ban	6%	6%	5%	8%	9%	11%	1%	0%	3%	5%		
Do not ban	88%	89%	88%	88%	82%	82%	94%	94%	96%	90%		
Not sure	6%	5%	7%	4%	9%	7%	5%	6%	1%	5%		
Unweighted N	288	272	209	131	289	165	46	97	210	92		



Do you support banning the following gun-related sales, except those that are issued to law enforcement o cers...The sale of magazine clips for semi-automatic weapons?

	Full	G	ender		Ag	e			Race		
Response	Result	Men	Women	18 - 29	30 - 44	45 - 64	65+	Whites	Blacks	All Non-whites	
Ban	39%	31%	47%	27%	39%	41%	43%	38%	54%	47%	
Do not ban	49%	62%	39%	58%	49%	51%	44%	51%	34%	42%	
Not sure	11%	7%	15%	15%	12%	8%	13%	11%	12%	11%	
Unweighted N	900	445	455	115	191	317	277	767	81	133	


		Party			Income
Response	Democrats	Republicans	Independents	Below \$	



Do you support banning the following gun-related sales, except those that are issued to law enforcement o cers...The sale of semi-automatic weapons?

	Full	G	ender		Ag	е		Race		
Response	Result	Men	Women	18 - 29	30 - 44	45 - 64	65+	Whites	Blacks	All Non-whites
Ban	39%	28%	49%	28%	35%	41%	46%	38%	59%	50%
Do not ban	50%	64%	38%	53%	54%	52%	44%	52%	30%	39%
Not sure	11%	8%	13%	19%	12%	7%	10%	10%	10%	11%
Unweighted N	900	445	455	115	191	317	277	767	81	133

		Party			Income	
Response	Democrats	Republicans	Independents	Below \$50k	Btwn. \$50k and \$100k	Above \$100k
Ban	72%	0				



Do you favor or oppose the following policies...The permanent reduction from a ve to a four-day school week in your local public school district?

	Full	ull Gender			Ag	e		Race		
Response	Result	Men	Women	18 - 29	30 - 44	45 - 64	65+	Whites	Blacks	All Non-whites
Favor	34%	33%	35%	54%	33%	34%	25%	33%	45%	40%
Oppose	46%	50%	42%	28%	46%	44%	55%	47%	34%	40%
Not sure	20%	17%	24%	17%	21%	22%	19%	21%	21%	20%
Unweighted N	900	445	455	115	191	317	277	767	81	133

		Party			Income
Response	Democrats	Republicans	Independents	Below \$50k	Btwn. \$50k and \$




Do you favor or oppose the following policies... Expanding public schools' curricula related to racial and ethnic groups?

	Full	Ge	ender		Ag	Age			Race		
Response	Result	Men	Women	18 - 29	30 - 44	45 - 64	65+	Whites	Blacks	All Non-whites	
Favor	41%	33%	48%	53%	46%	39%	32%	36%	77%	65%	
Oppose	43%	48%	38%	37%	30%	47%	52%	48%	8%	19%	
Not sure	16%	18%	14%	11%	24%	14%	15%	16%	15%	17%	
Unweighted N	457	235	222	60	103	163	131	387	40	70	

		Party			Income	
Response	Democrats	Republicans	Independents	Below \$50k	Btwn. \$50k and \$100k	Above \$100k
Favor	77%	15%	35%	44%	35%	52%
Oppose	11%	70%	46%	42%	48%	29%
Not sure	13%	16%	19%	14%	17%	19%
Unweighted N	163	156	109	191	169	76

		Educ	ation		Region					
Response	High School	Some Col.	4-Year Col.	Post-Grad	StL	KC	NW MO	NE MO	SW MO	SE MO
Favor	32%	48%	40%	49%	53%	51%	*	31%	36%	20%
Oppose	48%	32%	52%	38%	34%	41%	*	44%	49%	52%
Not sure	20%	19%	8%	13%	13%	9%	*	26%	15%	29%
Unweighted N	147	135	107	68	147	78	23	44	117	48

The sample size for this question is 457. The margin of error for the full results for this question is 5.04%.




Do you favor or oppose the following policies...Limiting public schools' curricula related to racial and ethnic groups?

	Full	G	Gender Age				Race			
Response	Result	Men	Women	18 - 29	30 - 44	45 - 64	65+	Whites	Blacks	All Non-whites
Favor	35%	37%	34%	27%	22%	41%	42%	38%	13%	20%
Oppose	47%	47%	47%	35%	65%	45%	44%	46%	60%	58%
Not sure	17%	15%	19%	38%	13%	15%	14%	17%	28%	22%
Unweighted N	443	210	233	55	88	154	146	380	41	63

		Party			Income	
Response	Democrats	Republicans	Independents	Below \$50k	Btwn. \$50k and \$100k	Above \$100k
Favor	10%	60%	34%	36%	29%	47%
Oppose	80%	25%	43%	45%	56%	40%
Not sure	10%	15%	23%	19%	15%	12%
Unweighted N	137	162	112	204	132	77

		Educ	ation		Region					
Response	High School	Some Col.	4-Year Col.	Post-Grad	StL	KC	NW MO	NE MO	SW MO	SE MO
Favor	38%	32%	34%	41%	33%	24%	*	50%	42%	29%
Oppose	40%	47%	55%	51%	55%	51%	*	42%	43%	31%
Not sure	22%	21%	10%	9%	11%	25%	*	8%	15%	40%
Unweighted N	141	137	102	63	142	87	23	53	93	44

The sample size for this question is 443. The margin of error for the full results for this question is 5.50%.



Do you favor or oppose the following policies... Expanding public schools' curricula related to sexual orientation?

	Full	G	Gender Age				Race			
Response	Result	Men	Women	18 - 29	30 - 44	45 - 64	65+	Whites	Blacks	All Non-whites
Favor	29%	27%	31%	41%	33%	26%	23%	26%	46%	42%
Oppose	55%	60%	50%	46%	42%	62%	62%	58%	33%	39%
Not sure	16%	13%	19%	13%	25%	12%	16%	16%	21%	18%
Unweighted N	457	235	222	60	103	163	131	387	40	70

		Party			Income	
Response	Democrats	Republicans	Independents	Below \$50k	Btwn. \$50k and \$100k	Above \$100k
Favor	57%	11%	20%	31%	25%	36%
Oppose	20%	81%	61%	51%	61%	46%
Not sure	22%	8%	19%	18%	14%	17%
Unweighted N	163	156	109	191	169	76

		Educ	ation		Region					
Response	High School	Some Col.	4-Year Col.	Post-Grad	StL	KC	NW MO	NE MO	SW MO	SE MO
Favor	20%	36%	29%	36%	38%	34%	*	15%	28%	12%
Oppose	60%	49%	57%	52%	45%	48%	*	62%	59%	71%
Not sure	20%	16%	14%	12%	17%	18%	*	23%	12%	17%
Unweighted N	147	135	107	68	147	78	23	44	117	48

The sample size for this question is 457. The margin of error for the full results for this question is 5.04%.




Do you favor or oppose the following policies...Limiting public schools' curricula related to sexual orientation?

	Full	G	Gender Age					ce		
Response	Result	Men	Women	18 - 29	30 - 44	45 - 64	65+	Whites	Blacks	All Non-whites
Favor	49%	49%	48%	34%	31%	54%	61%	50%	31%	37%
Oppose	41%	43%	39%	48%	56%	37%	32%	41%	39%	39%
Not sure	10%	8%	12%	18%	14%	9%	7%	9%	30%	24%
Unweighted N	443	210	233	55	88	154	146	380	41	63

		Party			Income	
Response	Democrats	Republicans	Independents	Below \$50k	Btwn. \$50k and \$100k	Above \$100k
Favor	11%	76%	49%	50%	40%	55%
Oppose	74%	18%	39%	34%	53%	40%
Not sure	15%	6%	12%	16%	7%	4%
Unweighted N	137	162	112	204	132	77

		Educ	ation		Region					
Response	High School	Some Col.	4-Year Col.	Post-Grad	StL	KC	NW MO	NE MO	SW MO	SE MO
Favor	57%	44%	45%	43%	41%	36%	*	49%	60%	57%
Oppose	34%	43%	41%	51%	48%	48%	*	43%	32%	34%
Not sure	9%	12%	13%	5%	11%	16%	*	9%	8%	9%
Unweighted N	141	137	102	63	142	87	23	53	93	44


The sample size for this question is 443. The margin of error for the full results for this question is 5.50%.



Do you favor or oppose the following policies...Employers who provide childcare assistance should receive a state tax credit for 30 percent of expenses paid to the childcare facility?

	Full	G	Gender			е		Race			
Response	Result	Men	Women	18 - 29	30 - 44	45 - 64	65+	Whites	Blacks	All Non-whites	
Favor	64%	66%	62%	61%	63%	61%	71%	64%	*	64%	
Oppose	13%	13%	13%	13%	17%	13%	10%	14%	*	7%	
Not sure	23%	20%	26%	26%	20%	26%	19%	22%	*	29%	
Unweighted N	439	220	219	50	97	171	121	385	29	54	

Party Income




Do you favor or oppose the following policies...Childcare providers with at least three employees may claim state credit equal to their employers withholding tax and 30% of their capital expenditures?

	Full	G	ender		Age				Race			
Response	Result	Men	Women	18 - 29	30 - 44	45 - 64	65+	Whites	Blacks	All Non-whites		
Favor	41%	45%	38%	48%	43%	39%	39%	39%	51%	49%		
Oppose	12%	15%	8%	11%	8%	14%	11%	12%	9%	7%		
Not sure	48%	40%	54%	41%	49%	47%	50%	48%	41%	43%		
Unweighted N	461	225	236	65	94	146	156	382	52	79		

		Party		Income					
Response	Democrats	Republicans	Independents	Below \$50k	Btwn. \$50k and \$100k	Above \$100k			
Favor	47%	35%	41%	41%	44%	36%			
Oppose	7%	16%	9%	10%	9%	20%			
Not sure	46%	49%	50%	49%	47%	43%			
Unweighted N	166	161	104	196	159	78			


		Education						Region					
Response	High School	Some Col.	4-Year Col.	Post-Grad	StL	KC	NW MO	NE MO	SW MO	SE MO			
Favor	42%	37%	48%	37%	41%	41%	*	42%	40%	43%			
Oppose	10%	9%	12%	19%	13%	9%	*	12%	15%	5%			
Not sure	48%	54%	40%	44%	46%	50%	*	46%	45%	52%			
Unweighted N	143	139	106	73	160	81	18	45	111	45			

The sample size for this question is 461. The margin of error for the full results for this question is 5.37%.



How would you rate the condition of the following...Safety at your local public school?

	Full	Gender			Age			Race			
Response	Result	Men	Women	18 - 29	30 - 44	45 - 64	65+	Whites	Blacks	All Non-whites	
Excellent	15%	19%	11%	15%	17%	15%	13%				




## How would you rate the condition of the following... Safety in public schools across Missouri?

	Full	Ge	ender	Age				Race			
Response	Result	Men	Women	18 - 29	30 - 44	45 - 64	65+	Whites	Blacks	All Non-whites	
Excellent	4%	6%	2%	6%	5%	4%	2%	4%	2%	3%	
Good	31%	34%	30%	31%	31%	30%	34%	33%	15%	20%	
Fair	36%	36%	37%	32%	35%	40%	35%	35%	45%	44%	
Poor	13%	11%	14%	15%	16%	11%	13%	12%	18%	18%	
Not sure	15%	14%	17%	16%	14%	15%	16%	15%	19%	15%	
Unweighted N	899	444	455	115	191	317	276	766	81	133	

		Party		Income					
Response	Democrats	Republicans	Independents	Below \$50k	Btwn. \$50k and \$100k	Above \$100k			
Excellent	4%	5%	3%	4%	2%	7%			
Good	22%	39%	33%	27%	35%	34%			
Fair	42%	32%	36%	39%	32%	39%			
Poor	16%	8%	15%	13%	16%	9%			
Not sure	16%	16%	13%	16%	14%	12%			
Unweighted N	299	318	221	395	300	153			

		Region								
Response	High School	Some Col.	4-Year Col.	Post-Grad	StL	KC	NW MO	NE MO	SW MO	SE MO
Excellent	5%	4%	3%	2%	2%	4%	3%	5%	6%	4%
Good	35%	29%	31%	30%	27%	23%	33%	31%	35%	49%
Fair	36%	35%	38%	38%	35%	38%	44%	38%	36%	34%
Poor	11%	18%	10%	11%	20%	14%	16%	14%	7%	3%
Not sure	13%	14%	18%	19%	16%	21%	5%	13%	17%	11%
Unweighted N	288	272	208	131	289	165	46	97	209	92



## How worried are you about the possibility of a shooting ever happening...in your local public school?

	Full	G	ender		Ag	е		Race			
Response	Result	Men	Women	18 - 29	30 - 44	45 - 64	65+	Whites	Blacks	All Non-whites	
Not worried	20%	26%	15%	25%	16%	20%	20%	20%	13%	18%	
Slightly worried	37%	37%	37%	30%	40%	38%	38%	38%	31%	33%	
Somewhat worried	26%	21%	30%	23%	24%	27%	27%	26%	31%	26%	
Very worried	12%	12%	12%	12%	16%	10%	12%	11%	17%	16%	
Not sure	5%	4%	5%	10%	4%	4%	3%	4%	8%	6%	
Unweighted N	900	445	455	115	191	317	277	767	81	133	

		Party		Income					
Response	Democrats	Republicans	Independents	Below \$50k	Btwn. \$50k and \$100k	Above \$100k			
Not worried	10%	24%	22%	20%	20%	19%			
Slightly worried	31%	44%	34%	37%	39%	38%			
Somewhat worried	33%	19%	30%	25%	27%	24%			
Very worried	22%	7%	10%	12%	10%	16%			
Not sure	4%	6%	4%	6%	4%	3%			
Unweighted N	300	318	221	395	301	153			

		Region								
Response	High School	Some Col.	4-Year Col.	Post-Grad	StL	KC	NW MO	NE MO	SW MO	SE MO
Not worried	24%	18%	21%	13%	13%	16%	29%	22%	22%	34%
Slightly worried	36%	39%	35%	41%	38%	39%	35%	42%	40%	26%
Somewhat worried	23%	27%	28%	25%	29%	25%	16%	25%	26%	24%
Very worried	11%	11%	11%	18%	17%	13%	15%	7%	9%	8%
Not sure	6%	4%	5%	3%	4%	7%	6%	3%	3%	7%
Unweighted N	288	272	209	131	289	165	46	97	210	92




How worried are you about the possibility of a shooting ever happening...in public schools across Missouri?

	Full	G	ender		Ag	e		Race			
Response	Result	Men	Women	18 - 29	30 - 44	45 - 64	65+	Whites	Blacks	All Non-whites	
Not worried	7%	10%	4%	9%	7%	7%	5%	6%	5%	8%	
Slightly worried	33%	37%	29%	35%	37%	31%	31%	34%	25%	27%	
Somewhat worried	34%	30%	37%	27%	28%	37%	38%	35%	32%	30%	
Very worried	22%	19%	24%	21%	25%	20%	22%	21%	28%	28%	
Not sure	5%	4%	6%	9%	3%	5%	4%	4%	10%	7%	
Unweighted N	900	445	455	115	191	317	277	767	81	133	

		Party		Income					
Response	Democrats	Republicans	Independents	Below \$50k	Btwn. \$50k and \$100k	Above \$100k			
Not worried	4%	7%	7%	6%	8%	7%			
Slightly worried	19%	41%	37%	30%	35%	35%			
Somewhat worried	41%	31%	33%	38%	31%	31%			
Very worried	33%	14%	19%	21%	22%	25%			
Not sure	3%	8%	3%	6%	4%	2%			
Unweighted N	300	318	221	395	301	153			


	Education					Region				
Response	High School	Some Col.	4-Year Col.	Post-Grad	StL	KC	NW MO	NE MO	SW MO	SE MO
Not worried	7%	6%	8%	5%	4%	6%	3%	12%	9%	5%
Slightly worried	34%	29%	36%	34%	31%	31%	27%	41%	33%	32%
Somewhat worried	35%	36%	29%	33%	33%	33%	40%	26%	34%	42%
Very worried	18%	24%	21%	26%	27%	23%	28%	18%	19%	14%
Not sure	6%	5%	5%	1%	5%	7%	2%	3%	5%	6%
Unweighted N	288	272	209	131	289	165	46	97	210	92



## How worried are you about the possibility of a shooting ever happening...at your grocery store?

	Full	G	ender		Ag	e			Ra	ce
Response	Result	Men	Women	18 - 29	30 - 44	45 - 64	65+	Whites	Blacks	All Non-whites
Not worried	27%	34%	21%	27%	27%	26%	28%	28%	15%	19%
Slightly worried	33%	33%	34%	33%	32%	36%	30%	34%	27%	28%
Somewhat worried	26%	21%	30%	23%	26%	28%	25%	26%	29%	28%
Very worried	11%	10%	13%	10%	13%	9%	14%	10%	20%	19%
Not sure	3%	2%	3%	6%	3%	2%	2%	2%	9%	6%
Unweighted N	900	445	455	115	191	317	277	767	81	133


Party Income



## How worried are you about the possibility of a shooting ever happening...at your place of worship?

	Full	G	ender		Ag	e			Ra	ce
Response	Result	Men	Women	18 - 29	30 - 44	45 - 64	65+	Whites	Blacks	All Non-whites
Not worried	41%	47%	36%	45%	40%	43%	38%	41%	35%	41%
Slightly worried	22%	22%	21%	14%	20%	25%	23%	22%	19%	18%
Somewhat worried	17%	12%	21%	18%	18%	14%	19%	17%	15%	14%
Very worried	9%	8%	10%	7%	8%	8%	13%	8%	16%	15%
Not sure	11%	10%	12%	16%	15%	10%	7%	11%	15%	13%
Unweighted N	900	445	455	115	191	317	277	767	81	133

Party Income







Do you favor or oppose the following policies in schools... Requiring mental health screenings of students?

	Full	Ge	ender		Ag	е			Ra	ce
Response	Result	Men	Women	18 - 29	30 - 44	45 - 64	65+	Whites	Blacks	All Non-whites
Favor	43%	39%	47%	47%	50%	42%	38%	42%	54%	53%
Oppose	33%	38%	28%	33%	24%	36%	36%	35%	22%	23%
Not sure	23%	23%	24%	20%	25%	22%	26%	23%	24%	24%
Unweighted N	900	445	455	115	191	317	277	767	81	133

		Party			Income	
Response	Democrats	Republicans	Independents	Below \$50k	Btwn. \$50k and \$100k	Above \$100k
Favor	52%	42%	36%	51%	35%	44%
Oppose	24%	37%	40%	28%	39%	29%
Not sure	24%	21%	24%	21%	26%	27%
Unweighted N	300	318	221	395	301	153

		Education					Region				
Response	High School	Some Col.	4-Year Col.	Post-Grad	StL	KC	NW MO	NE MO	SW MO	SE MO	
Favor	41%	44%	46%	41%	49%	45%	54%	39%	37%	39%	
Oppose	36%	32%	31%	34%	32%	27%	28%	33%	37%	40%	
Not sure	23%	24%	23%	25%	20%	28%	18%	28%	25%	21%	
Unweighted N	288	272	209	131	289	165	46	97	210	92	





Do you favor or oppose the following policies in schools...Requiring the use of cameras and video security in schools?

	Full	G	ender		Ag	e			Ra	ce
Response	Result	Men	Women	18 - 29	30 - 44	45 - 64	65+	Whites	Blacks	All Non-whites
Favor	83%	79%	87%	74%	76%	85%	91%	83%	85%	85%
Oppose	7%	10%	4%	7%	14%	5%	4%	7%	6%	5%
Not sure	10%	10%	9%	19%	10%	10%	5%	10%	9%	10%
Unweighted N	900	445	455	115	191	317	277	767	81	133

		Party			Income	
Response	Democrats	Republicans	Independents	Below \$50k	Btwn. \$50k and \$100k	Above \$100k
Favor	86%	87%	79%	86%	81%	79%
Oppose	6%	6%	8%	4%	9%	9%
Not sure	8%	7%	13%	10%	10%	12%
Unweighted N	300	318	221	395	301	153

		Education						Region				
Response	High School	Some Col.	4-Year Col.	Post-Grad	StL	KC	NW MO	NE MO	SW MO	SE MO		
Favor	86%	82%	83%	82%	86%	83%	90%	77%	84%	79%		
Oppose	6%	6%	8%	9%	8%	3%	3%	14%	5%	7%		
Not sure	9%	11%	10%	9%	6%	14%	7%	9%	11%	13%		
Unweighted N	288	272	209	131	289	165	46	97	210	92		